

# Key figures 2024

Reception capacity

36,205 reception places end 2024

+ 562 placessince 1 January 2024







3,250 UM places end 2024

-279 places for UMs since 1 January 2024

## Occupancy of the reception network

34,000 persons received in the reception network of Fedasil

Waiting list: 3,000 isolated men



### **Evolution of the occupancy rate**





## New centres in 2024



- Fedasil
  - Ghent Muink (135 pl)
- Dutch-speaking Red Cross
  - o leper (375 pl) , Zutendaal (60 pl)
- French-speaking Red Cross
  - Schaerbeek (105 pl), Ixelles (360 pl)
- Samusocial
  - Forest (220 pl)

## **Emergency reception 2024**



- Temporary reception youth sector:
  - O Number of places: 260
- Temporary reception in Bredene and Theux
  - Number of places: 533
- Temporary emergency reception in Brussels
  - o Number of places: 788

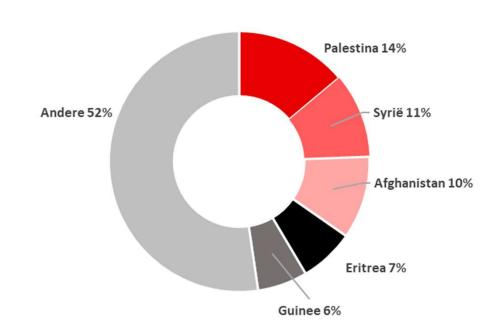




### Countries of origin in the reception network

#### Top 5

- 1. Palestine
- 2. Syria
- 3. Afghanistan
- 4. Eritrea
- 5. Guinea

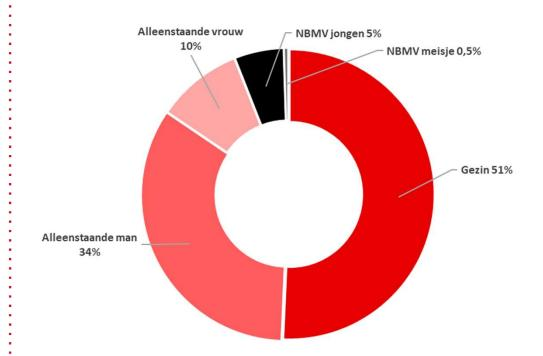


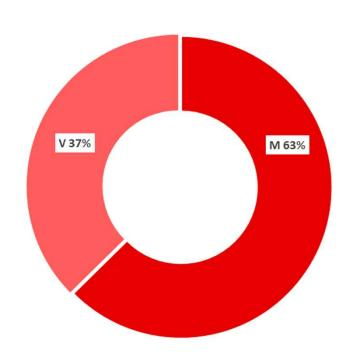
31/12/2024



### **Family composition**

### Gender





31/12/2024

